#### MOOG | DEFENSE | WEAPON SYSTEMS

# RP



**RIWP®** RECONFIGURABLE INTEGRATED-WEAPONS PLATFORM

MOOG

# **PROVEN CAPABILITY AND CAPACITY TO HOST** MAXIMUM MULTI-DOMAIN LETHALITY PAYLOADS

RlwP is a proven, modular, and scalable remote turret providing unmatched capacity to host multi-domain payloads for current and future ground-combat platforms. It offers air defense, anti-armor, or multi-mission capabilities via world-class precision medium-caliber and indirect fires.

Designed to be weapon, sight, and platform agnostic, RIwP accommodates firepower growth to support future mission requirements. With survivability in mind the turret allows the warfighter to reload while under armor. The below illustration depicts popular configurations to meet the full spectrum of turret-related missions with the RIwP Base Assembly being the centerpiece to build tailorable and reconfigurable "plug-andplay" weapons solutions.



# **RIWP ADVANTAGES**



#### FIELD RECONFIGURABLE

RIwP allows for pre-planned mechanical, electrical, and software interfaces to support the swapping of payloads. Payloads can be changed in minutes with organic maintenance personnel and minimal lift capability.



#### COMMONALITY

The RIwP family of turrets shares 85% commonality of subcomponents with all configurations. This minimizes logistical footprint size and sustainment costs, maximizing training efficiency, reducing total cost of ownership, and allowing forces to do more with less.

#### **PROVEN CAPABILITY**

RIwP is the centerpiece for the Army's Maneuver Short Range Air Defense Increment 1 (SGT Stout) program, the Army's mobile Counter-Unmanned Aerial Systems (C-UAS) program, and is supporting numerous other government operational needs.

#### **SURVIVABILITY**

RlwP's design allows the warfighter to reload the direct fire weapons from inside the vehicle under full armor protection. Options for add-on armor are available.



# **PAYLOAD AGNOSTIC**

RlwP has the ability to support a wide range of weapons and sights. RlwP can be built to fit your mission's purpose from air defense, anti-armor, to multi-mission situations. It can be fully customized and reconfigured in the field. Build your RlwP with current payloads today, knowing this remote weapon station can accommodate firepower growth to support future mission needs.



#### DIRECT FIRE CAPABILITIES

The RlwP is designed for reload under armor for direct fire ammunition to allow for continuous fire.

	.50 cal: M2
Primary armament (100-250 ready rounds typical)	25mm: M242
	30x113mm: XM914
	30x173mm: Mk44, XM813
	5.56mm: M249
Secondary armament	7.62mm: M240, M134
(250-500 ready rounds typical)	.50 cal: M2
	Grenade launcher: Mk19
Secondary armament (250-500 ready rounds typical)	.50 cal: M2

#### SIGHT CAPABILITIES

RlwP features independently stabilized sights for both gunner and commander. Sights can be armored for additional protection.

MX-GCS	IBAS
RV-TAS	PASEO
S3	PAAG

#### MISSILE CAPABILITIES

Missiles on the RlwP are reloaded under partial cover from vehicle hatch for added protection.

StarStreak HVM
Starstreak LMM
Switchblade 600/300
Brimstone
JAGM
Mistral
TALON
Other laser guided missiles

#### ADDITIONAL PAYLOADS

RlwP has the ability to integrate additional payloads outside of direct fire and missile capabilities.

Direct radar integration	Laser dazzler/designator
Tethered and untethered drone integration	Situational awareness camera
Directed Energy (DE)	Passive sensors
Electronic warfare effectors, including Counter-UAS defeat	Shooter detection system
	Smoke/projectile grenades
Meteorological sensor	Other non-lethal effectors

## **PLATFORM AGNOSTIC**

RIwP can be easily integrated both mechanically and electrically onto the majority of tactical and fighting vehicle platforms using the standard RIwP Base Assembly. The unique design allows for multiple direct fire, missile, sight, and other payloads all on the same system increasing platform firepower and effectiveness.



RlwP has the ability to integrate onto a range of vehicles and other platforms used by the warfighter.This combined with the ability to carry multiple payloads gives the warfighter mission overmatch.Wheeled vehicles such as Stryker, MATV, MRAP, JLTV, Boxer, and Commando

- Tracked vehicles such as AMPV and M113
- Robotic combat vehicles
- Containerized platforms

### PROTECTION

The RlwP offers base armor up to STANAG Level III for crew compartment with vehicle design. Sights and missiles can also be up-armored for additional protection.



# SYSTEM CAPABILITIES

RIwP has the ability to integrate many key capabilities:

- Full mission equipment capability
- C2 integration to fire control
- Direct radar integration to fire control
- New operational structures
- Fiberoptic/Ethernet capabilities
- Remote control capabilities
- Hunter/Killer targeting system
- Slue-to-cue capabilities
- PABM rounds
- IFF integration to fire control
- Smoke/projectile grenades
- Next level system equipment
- RIwP's easily reconfigurable platform allows for easy integration of future capability requirements
- Non-line of sight tracking

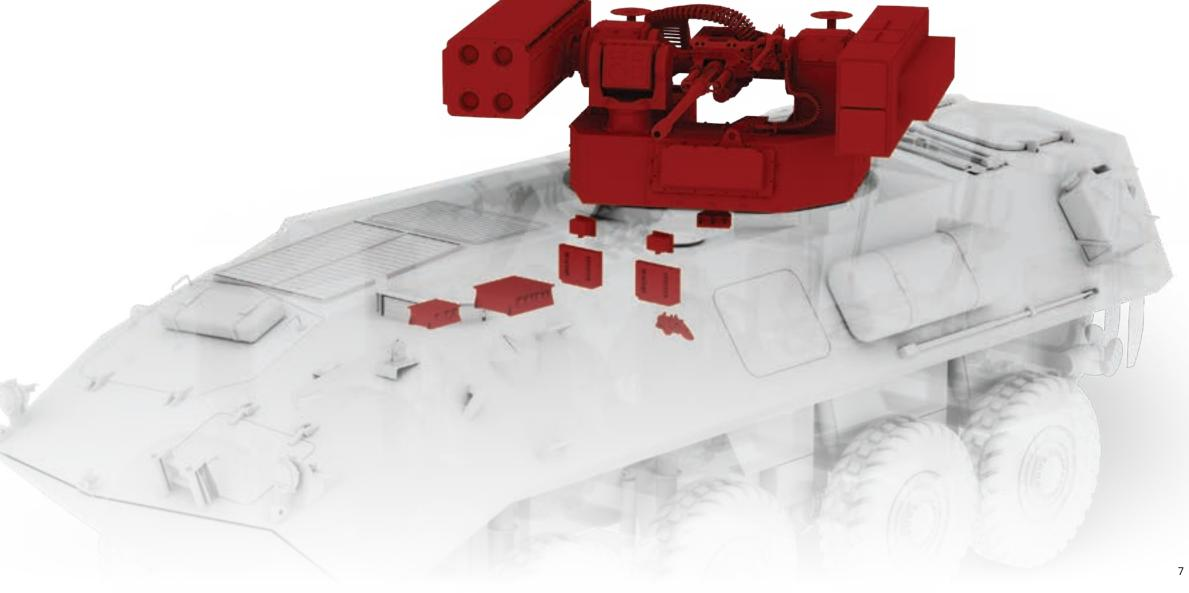
#### **FIRE CONTROL SYSTEM**

RIwP's proven and tested weapons system solution provides highly accurate sighting and firing allowing gunners to engage targets under all operational scenarios; stationary/stationary, moving/stationary, stationary/moving, and moving/moving without halting to set, after receiving a cue from an on-board or off-board sensor.

#### TARGET ACQUISITION SYSTEM

- RIwP's sensors and cameras allow for a large array of capabilities:
- Cameras with significant detection, recognition, and identification
- EO/IR camera
- -Optical camera
- –HD day camera
- -HD thermal camera
- Broad range of Field of View's (FOV's)
- Panoramic FOV's
- Ability to switch between FOV's during operation
- Autoscan capabilities
- Laser range finder/laser designator
- High accuracy gimbal stabilization
- Meteorological sensor inputs

WEAPON CONTROL SYSTEM		
Features	Specifications	
	Azimuth	Elevation
Range	360° continuous rotation	-20° to +60° (optional +80°)
Minimum speed	0.15 mrad/s	0.20 mrad/s
Maximum speed	1 rad/s	
Acceleration	1 rad/s <sup>2</sup>	
Firing stability	≤ 0.3 mrad (1Ω)	
Backup	Manual (degraded performance alternative)	




# **INTERFACE INFORMATION**

#### **ELECTRICAL INTERFACE**

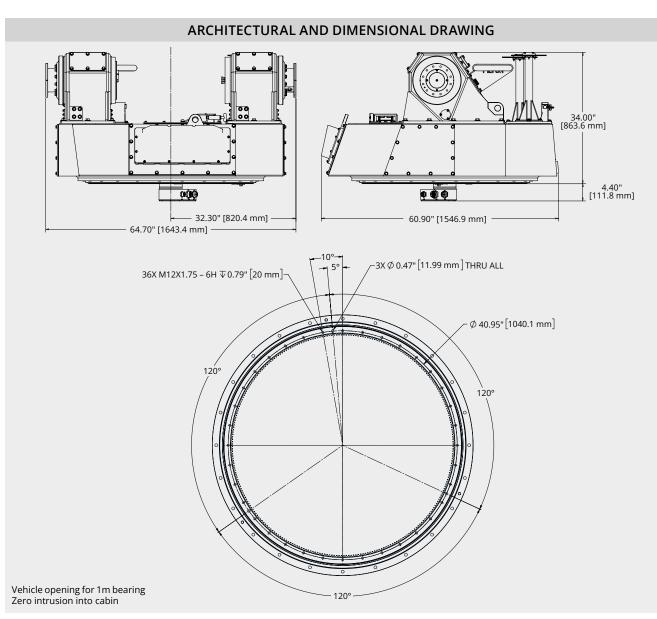
RIwP operates on a 28 VDC supply per MIL-STD-1275.

POWER REQUIREMENTS		
Features	Specifications	
Quiescent	0.25 kW	
Scanning	0.70 kW	
Target engagement	3.20 kW (16 kW peak)	



#### **MECHANICAL INTERFACE**

RlwP Base Assembly Weight (without Payloads): 2500 lbs (1134 kg)



#### COMMUNICATIONS INTERFACE

RIwP has the ability to provide communication links to C2 and other system interfaces via ethernet.

#### **USER INTERFACE**

The RIwP crew station is a common user interface that is streamlined for the warfighter. A control station is used to turn the system on and arm the weapons. A touch screen display allows the user to easily select targets for tracking. The easy-to-use hand controller rounds out the user interface with the look and feel of a video game controller.



# FACILITY CAPABILITIES

# ACTIVE AND IN DEVELOPMENT PROGRAMS

Moog has demonstrated turret production capacity to meet the combined needs of current production, development, and sustainment programs.

- Moog Agile Center of Excellence for the concept, design, rapid prototyping, and sustainment of Turreted Weapon Systems in Santa Barbara, CA
- Moog Turret Assembly Center (MTAC): Dedicated Turret Production Center of Excellence in Salt Lake City, UT
- Moog has delivered turrets at twice the current production rates
- Safe, efficient, and reliable build areas
- Comprehensive testing ensures product quality





Active Programs	
Development Programs	
Development Programs	



SGT Stout	
M-LIDS 2.0	
M-LIDS 2.1	
CWS-Heavy	
AMPV C-UAS / M-SHORAD	
RCV TRX SHORAD	

# **EQUIPPING THOSE WHO DEFEND FREEDOM**



AMERICAS riwp@moog.com www.moog.com/riwp



Moog Space and Defense

defenceeurope@moog.com www.moog.com/britriwp

EUROPE









The appearance of U.S. Department of Defense (DoD) visual information does not imply or constitute DoD endorsement. Equipment described herein falls under the jurisdiction of the ITAR and requires US Government Authorization for export purposes. Diversion contrary to US law is prohibited.

©2024 Moog, Inc. All rights reserved. Product and company names listed are trademarks or trade names of their respective companies.

Form 500-1209 080724